

How underestimating the risks of population pressure endangers the health and lives of current and future children

Peter N. Le Souëf, Lewis Weeda, Melinda A. Judge, Chitra Maharani Saraswati, Quique Bassat, Ndola Prata, Corey J. A. Bradshaw



### **Authors**



#### Peter N. Le Souëf

Professor Peter Le Souëf is an internationally recognised paediatric respiratory physician and academic based in Australia. He serves as a

Professor of Paediatrics at the University of Western Australia. With over 300 peer-reviewed publications, Professor Le Souëf is an authority on paediatric respiratory medicine, infectious diseases, and global child health. His research has significantly advanced the understanding and treatment of respiratory conditions in children and has contributed extensively to improving paediatric healthcare worldwide.



#### Chitra Maharani Saraswati

Chitra Maharani Saraswati is a medical statistician specializing in statistical programming and public health. She

currently serves as a Research Officer within the Global Disease Modelling team at the Telethon Kids Institute in Perth, Australia. Chitra's research focuses on leveraging data to address pressing public health issues and inform decision-making. Her work includes quantifying the impacts of climate change and overpopulation on children's health and monitoring global childhood malnutrition in collaboration with the World Health Organization.



#### Corey J. A. Bradshaw

Professor Corey J. A. Bradshaw is a Fellow of Global Ecology at Flinders University in Adelaide, South Australia. He is the

Director of the Global Ecology Laboratory and serves as a Chief Investigator in the ARC Centre of Excellence for Indigenous and Environmental Histories and Futures. Dr. Bradshaw's research encompasses global-change ecology, focusing on how human activities and climate fluctuations impact ecosystems. He has published over 350 peer-reviewed articles. His work has significantly influenced environmental policy globally, providing empirical evidence to inform government decisions and private behaviours aimed at preserving the planet's biodiversity.



#### Melinda A. Judge

Dr. Melinda Judge is a researcher with the Telethon Kids Institute and the University of Western Australia. Her research focuses on the

impacts of climate change on child health, with an emphasis on disadvantaged populations. She leads a multidisciplinary team aiming to quantify how current and future environmental changes affect child health. Dr. Judge has co-authored 24 publications, reflecting her significant contributions to the field.



#### Lewis Weeda

Dr. Lewis Weeda is a doctor currently practicing at Royal Perth Hospital. He holds a research position at the University of Western

Australia and has been working with the Future Child Health research team at the Telethon Kids Institute, focusing on environmental health, particularly the impacts of climate change on child health.



#### Quique Bassat

Dr. Quique Bassat is a distinguished paediatrician and epidemiologist specializing in global health, with a focus on diseases affecting

vulnerable populations. Since January 2024, he has served as the Director General of the Barcelona Institute for Global Health (ISGlobal), leading a team dedicated to improving health equity worldwide. His research primarily focuses on the prevention and treatment of childhood malaria. He has also investigated respiratory infections, diarrheal diseases, and neonatal infections in countries such as Mozambique, Morocco, and Bhutan.



#### Ndola Prata

Dr. Ndola Prata is a public health physician and medical demographer, currently serving as a Professor in Residence in the Maternal, Child,

and Adolescent Health Division at the University of California, Berkeley's School of Public Health. She also holds the Fred H. Bixby Endowed Chair in Population and Family Planning and directs the Bixby Center for Population, Health, and Sustainability. Her research focuses on reproductive and maternal health in sub-Saharan Africa, emphasizing family planning, safe abortion, and adolescent sexual and reproductive health.

#### Methodology

A PubMed search on 8 April 2024 using the terms "population density" or "overpopulation" & "child health", between 2015 and 2024, yielded 84 results. After screening the full papers, we identified 40 papers showing an effect of population density on child-health outcomes. We discuss these reported effects of population on pregnancy, infants, children specifically, and children as part of the larger population. Three papers assessed the impacts of population density on pregnancy outcomes. We found three papers examining infants. Another 26 studies reported effects of population density on child-health outcomes, including mortality and overall health, nutrition outcomes, factors associated with safe drinking-water, sanitation and hygiene, vaccination, and vector-borne diseases, among others. Eight other studies reported the impacts of population density on population health, including children. All studies and reports included in this evidence review will be found on the references on page 28.

This independent evidence review was funded by Population Matters. The factual content, findings and conclusions are entirely the authors' own and do not necessarily represent the views of Population Matters. © Le Souëf, Weeda, Judge, et al. 2024

## **Fragile Futures**

## How underestimating the risks of population pressure endangers the health and lives of current and future children



## Contents

### **Executive Summary**

#### Main report

# Underestimating the risks of population pressure endangers the health and lives of future children

10
11
12
13
16

References	28
Conclusion	26
Future prospects for children	27
Access to quality family planning benefits children's health	26
Assessing the effects of population pressure on future children	25
Interrelationships between population increase, poverty, and infant death	22
Most children born this century will live in the poorest regions	20
Relationships between population pressure, climate change, and child health	17

4

## **Fragile Futures Executive Summary**

Infant mortality rates have been declining, more children survive beyond the age of five than ever before, following on from years of hard work by the global health community. Success around the Sustainable Development Goal (SDG 3.2) to end preventable deaths of newborns and children under-five years of age, is a cause for celebration. Since 1990, the total number of under-five deaths worldwide has declined from 12.8 million to 4.9 million in 2022.<sup>i</sup>

Published projections on infant and child mortality by the United Nations estimate that they will continue to follow this downwards trend. However, United Nations projections are based on the extrapolation of past demographic data with a 'business-as-usual' outlook (8) and do not account for the effects of climate change-driven environmental destruction or increasing population pressure on child survival. In this report, we summarise the evidence that population pressure and climate change will worsen children's health and wellbeing this century, resulting in the world witnessing a reversal in the rate of under-fives survival.

### Most children this century will be born in the poorest regions

Whilst declining birth rates may dominate news headlines in the Global North, regions in the Global South are still experiencing rapid population growth. According to the United Nations' population projections, between 9 and 14 billion children will be born between now and the end of this century (162). The region with the highest number of births is Sub–Saharan Africa, where between 3 to 5 billion children are predicted to be born by 2100.

Sub-Saharan Africa is by far the poorest region in the world, where 22 of the 48 countries therein are classified as 'low-income', it also includes 22 of the world's 26 poorest countries (165). The region where the highest number of children will be born this century is by far the poorest, and as a result also carries one of the world's highest rates of under-five mortality. In 2018, Sub-Saharan Africa recorded an under-five mortality rate of 78 deaths per 1000 live births, compared to an average of 39 deaths per 1000 live births globally.<sup>11</sup> Therefore, the region where the majority of the world's children are being born, is also the region where most children are dying before their fifth birthday. Whilst medical and humanitarian advances have helped to reduce child mortality in the region, Sub-Saharan Africa still carries an inequitably high burden of child mortality.

## High infant mortality drives high fertility and perpetuates poverty

There is a direct and proportional relationship between high child mortality rates and high fertility rates (184-186). In short, high under-five mortality rates cause high fertility rates, defined as when a woman has five or more births during her reproductive years. When children are less likely to survive to adulthood, couples tend to have larger families as a form of "insurance" against the tragically high mortality rates that could reduce the size of their families below their desired number (184-186). High fertility rates are one of the main drivers of rapid population growth, resulting in stalled development and persistent poverty in low-income countries. To quote the United Nations Department of Economic and Social Affairs, "high levels of fertility, rapid population growth and widespread poverty often go hand in hand, trapping countries, communities and individuals in a vicious cycle."iii

Large family sizes in low-income communities result in poverty traps as families are unable to provide sufficient resources for each child. Often, children are not able to attend school: this particularly affecting young girls, who can also end up being sold for dowries as child brides. Child marriages often result in underage pregnancies with serious health complications for young mothers and infants; stillbirths and newborn deaths are 50% higher in mothers



under the age of 20.<sup>iv</sup> If young children, especially girls, are unable to access quality education then this perpetuates the cycle of poverty down the generations.

What applies to families, also applies to nations. In low-income countries, providing jobs, infrastructure, health services and education to a rapidly growing population is an increasingly difficult challenge that strains the ability of public services to function. If a country's economy cannot keep up with the rising number of people to employ youth productively this causes high levels of unemployment, stalling economic development for low-income countries.

It is well-established that poverty is one of the main causes of under-five mortality rates, and as high child mortality causes higher fertility rates, so too does it perpetuate this negative cycle of more children being born into and trapped in poverty. Our research shows that accounting for relative poverty among nations, Sub-Saharan Africa, the Middle East and North Africa, East Asia & the Pacific and South Asia, all will have a higher-than-expected burden of child mortality, not shown in current projections.

## Most children will be born in climate vulnerable regions

The climate crisis is a global issue, yet most climate models predict it will have a more destructive impact on lower-income countries in the Global South due to having fewer resources to adapt or respond to natural catastrophes. The worst health effects of climate change will be felt by children, particularly children in lowto middle-income countries. Children are most vulnerable to climate health effects due to a combination of physiological and social conditions. The Global South will carry the highest burden of children affected by climate change, as there will be more children born in these regions, and because of the increasing number of vulnerable children born into low-income communities with the least resources to be resilient to climate effects.

It has been identified that climate change will cause an average 60% increase of preterm births, due to hotter temperature exposure during pregnancy.<sup>v</sup> Preterm births are a contributor to higher rates of infant mortality, and the effects of a preterm birth can result in long-term health problems that can shape a child's entire life, including neurological impairment, stunted growth, and other disorders. The risk of preterm birth is already higher in low- and middle-income countries and this will increase due to more frequent and persisting heatwaves, which will have devastating long-term effects on women and children's health.

Children's respiratory health is particularly vulnerable to climate change. Globally, high temperatures increase the risk of respiratory disease in children, and high humidity increases the prevalence of childhood pneumonia. Climate change has also been associated with more air pollution exposure, increasing cases of asthma, eczema, and allergies in young children. Additional studies also report potential health effects on children that include heat stroke, organ failure and mental health problems amongst others.

Whilst children in the Global North will also be affected by climate change, higherincome countries with more integrated health infrastructure will be better able to adapt and shield children from the worst effects. In addition, nations in the Global North will not face the same amount of pressure on health infrastructure from rapidly growing populations as will occur in regions in the Global South.

The most climate vulnerable regions are lowincome nations with the fewest resources to adapt, experiencing high rates of population growth that will cause further resource strain. The countries where the climate risk is highest are where the greatest numbers of children are being born, and unless concerted action is taken, climate health effects will most disproportionately impact these vulnerable children and there will be a corresponding increase in under-five mortality rates. The world must care for all its children and it's vital that we recognise the need to act to both improve climate resilience in vulnerable regions and address population growth through the positive solutions available.



## The world will struggle to feed future generations

The United Nations' World Population Prospects most likely scenario (called the medium variant) is for the world to reach a population of 10 billion people by 2061.

Children are disproportionately affected by food insecurity and malnutrition, which can affect their growth and development, and often presents as physical stunting in young children. The World Health Organization has estimated that malnutrition is responsible for 45% of all childhood deaths in low- and middle-income countries (112,113), because malnutrition also compromises the immune system resulting in higher mortality rates from infectious diseases. Malnutrition in areas of Sub-Saharan Africa is also a cause of worse educational performance. If children lack the food they need, they struggle to learn.

The consequences of food insecurity are already being seen with increases in malnutrition and stunting in young children. The United Nations International Children's Emergency Fund estimated in 2022 that stunting was present in 22.3% of children under 5 years of age globally and above 30% in low-income countries (111). Their reports have expressed concern that Sustainable Development Goal 2.2, to end all forms of malnutrition, will be missed.

The oncoming crisis for children's health globally this century is that there will be increasing numbers of children to feed whilst crop yields decline due to climate breakdown. Most children born this century will be in Sub-Saharan Africa and Central and South Asia where malnutrition is already high, the capacity to increase crop yields is low, and there is already high infant mortality. Continued rapid population growth in these regions will only increase pressure on food systems, resulting in further food insecurity and widespread malnutrition, with the vulnerable children born into these situations suffering from the harshest effects.

## We must address global inequities and climate injustices

It's a known fact that high-income countries are historically responsible for the greatest volume of greenhouse gas emissions causing anthropogenic climate change. In addition, the high-consumption lifestyles of those in the Global North contribute far more to greenhouse gas emissions than low- to middle-income countries, with half of consumption-related emissions being generated by only 10% of people globally. Lower-income nations have contributed the least to climate change and have the least resources to combat climate-related natural disasters. This is the great climate injustice, that those who have contributed the least will deal with the most severe consequences.

We emphasise that countries in the Global North must take responsibility for their historic and continued high emissions, with action to reduce their emissions and consumption of resources, and to provide aid and reparations to the most climate-affected countries.

We also call for the challenges posed by population dynamics in the Global South to be recognised, and to not avoid addressing population growth in the fastest-growing regions, especially when the solutions to do so are rooted in women's empowerment, education, and community leadership.

Globally, children born in low- and middleincome nations will be the most burdened, with the worst health and well-being outcomes, and will comprise the majority of the world's children. In light of this, it's imperative that we act now to assist low to middle-income countries with achieving a demographic transition faster, so they can develop sustainably, improve their climate resilience, and safeguard the futures of billions of children.



### Increasing child mortality rates are already upon us

Evidence suggests that infant mortality rates are already increasing in several different regions, as the effects of climate change and population pressure take hold (171-173). Our report identifies that recent increases in child mortality rates have been observed in both high-income countries such as the United States and France, and more predominantly in low- to middle-income countries including India, Madagascar, Cambodia, Nepal, and the Philippines.

### Family planning to empower women and improve children's health

Healthy mothers mean healthy children; ensuring women can choose to space their pregnancies, and with their partners determine the size of their families, is vital to improve maternal health and survival rates for newborns and young children. Shortfalls in sexual and reproductive healthcare funding have meant an estimated 257 million women of child-bearing age worldwide still face an unmet need for family planning.<sup>vi</sup> Even though ending the unmet need for family planning is part of the United Nations' Sustainable Development Goals, with SDG 3: Good Health and Well-being and SDG 5: Gender Equality, it has received relatively little attention. According to a World Bank report, satisfying 90% of the unmet need for contraception in 2015 would have averted 440,000 neonatal and 473,000 child deaths (176).

The importance of universal access to family planning cannot be understated. When individuals are empowered to choose smaller families, they can invest more resources and time in each child, improving health outcomes, reducing infant and child mortality, and benefiting the well-being of families and entire communities. In many ways, lower fertility rates observed in developed countries are an indicator of female autonomy, empowerment, and equity. But women in lowand middle-income countries face multiple socioeconomic barriers to their family planning needs, as do an increasing number of women in highincome countries when laws and politics encroach on individual rights.

There is already insufficient support to address the shortfalls in targets to achieve SDG 3 and SDG 5, and significant challenges remain, particularly regarding inequalities in healthcare access and women's lack of representation in leadership roles. With recent changes in global leaders, such as the incumbent Trump administration, meaning there is also now more restrictions to sexual and reproductive healthcare provision.<sup>vii</sup> Therefore, it's urgent that we emphasise the wider impacts that lack of sexual and reproductive healthcare funding will have on children's health and wellbeing to gain more active support from policymakers to prioritise SDG 3 and SDG 5 targets.

A woman without access to safe, modern contraception or with her sexual and reproductive rights restricted by the state, lacks the power to be in control of her body, her fertility, and her future. Investing in quality health care for all, including universal access to family planning, is necessary to improve the lives of millions of women and children.

## Invest in girls' education to improve children's health

Education is a basic right and a necessary tool for development, yet due to persisting gender inequality and patriarchal cultural norms in many low- to middle-income countries approximately 119 million girls remain out of school<sup>viii</sup>, with this number set to increase due to population growth.

Investing in female education is crucial to ending gender inequality, as it enables women to develop careers to become economically independent and empowers them to be community leaders at the forefront of climate resilience. Educated women typically choose to have smaller families, have healthier children and are healthier themselves.

Greater investment in quality education for all is key to alleviating poverty, improving climate resilience, and ending global population growth which can pave the way for more sustainable development for the benefit of people and the planet. "The health and wellbeing of children should be one of society's highest priorities, not just for children today, but also for children of the future."

## Population growth is a driver of climate change

This report has emphasised that both climate change and population pressure will have significant impacts on children's health and will cause a rise in under-five mortality rates throughout the rest of this century. Whilst it may be thought that climate change and population growth are separate issues and therefore focus should be placed on one or the other, it's important to outline that population growth is one of the main drivers of climate change. The Intergovernmental Panel on Climate Change's 2022 full report stated, "globally, gross domestic product (GDP) per capita and population growth remained the strongest drivers of CO<sub>2</sub> emissions from fossil fuel combustion in the last decade". ix Though this fact is not as widely known as it should be as it was not included in the summary for policymakers.

We are sabotaging the futures of all the children yet to be born who will have to deal with the consequences of climate breakdown. Unless we act now to bring humanity back within sustainable ecological boundaries. This can be done. Fortunately, solutions are at hand and are extremely effective. By achieving a more sustainable population size through positive, ethical, and choice-based means, such as ending unmet need for family planning, ensuring quality education for all, and investing in more femaleled leadership in communities. In addition to transitioning away from growth-focused to more circular economies to reduce our resource demand. In these ways, we can give ourselves the opportunity to enhance the quality of people's lives that are already here and safeguard the futures of generations of children to come.

## Underestimating the risks of population pressure endangers the health and lives of future children

### Introduction

The health and wellbeing of children should be one of society's highest priorities, not just for children today, but also for children of the future. The demonstrated and potential effects of climate change on children's health have received considerable comment (1-3) and many regional analyses, although only one analysis of its potential global magnitude (4). In contrast, the impact of human population pressure on current children and the fate of future children is rarely discussed (5-7) and mostly overlooked as a major factor affecting child health. This is evidenced by the current United Nations' projections of infant mortality to 2100 (8) that ignore the effects of a deteriorating climate and increasing population that will disproportionately affect children in the lowestincome nations (8, 9).

The required changes to protect the Earth's environment are now well-understood and include rapidly decarbonising the atmosphere (10, 11), preserving biodiversity (12-14), and protecting the natural environment (12, 15). The changes needed to protect children by slowing and then reversing human population growth have received less attention, even though an important component is the provision of universal, freely available, voluntary, socially and culturally appropriate, and quality familyplanning services (5, 16, 17), as enshrined in the United Nation's Sustainable Development Goal 5. A better appreciation of the threats facing future children is important to catalyse governments, policy makers, non-government organisations, and human society in general to commit to the changes needed to address both climate change and population pressure.

#### Authors

Peter N. Le Souëf<sup>1,3</sup>, Lewis Weeda<sup>3</sup>, Melinda A. Judge<sup>1,2,3\*,†</sup>, Chitra Maharani Saraswati<sup>1,\*,†</sup>, Quique Bassat<sup>5,6,7,8,9</sup>, Ndola Prata<sup>4</sup>, Corey J. A. Bradshaw<sup>10,11</sup>.

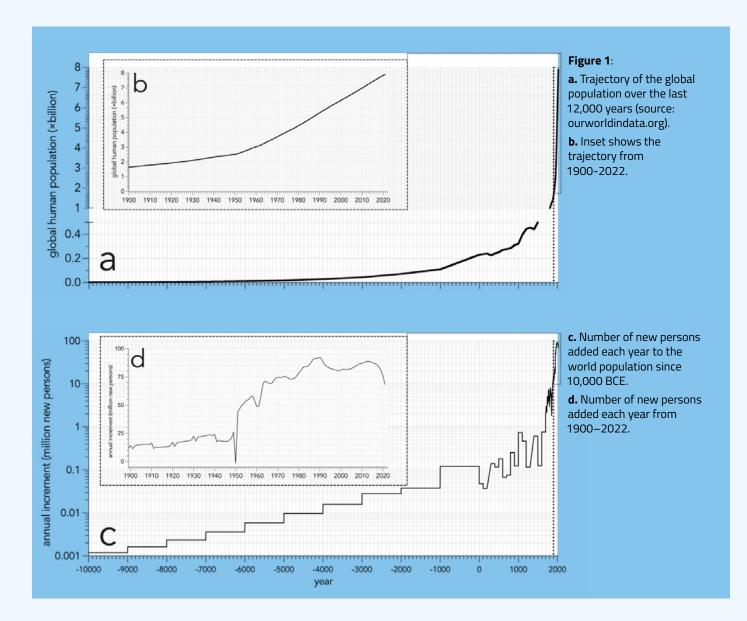
- 1 Telethon Kids Institute, Perth, Western Australia
- 2 School of Mathematics and Statistics, University of Western Australia, Western Australia
- 3 School of Medicine, University of Western Australia, Western Australia
- 4 The Bixby Center for Population, Helth and Sustainability, School of Public Health, University of California, Berkeley, Berkeley, California, USA
- 5 ISGlobal, Hospital Clínic Universitat de Barcelona, Barcelona, Spain
- 6 Centro de Investigação em Saúde de Manhiça (CISM), Maputo, Mozambique
- 7 ICREA, Pg. Lluís Companys 23, 08010 Barcelona, Spain.
- 8 Pediatrics Department, Hospital Sant Joan de Déu, Universitat de Barcelona, Esplugues, Barcelona, Spain
- 9 Consorcio de Investigación Biomédica en Red de Epidemiología y Salud Pública (CIBERESP), Madrid
- 10 Global Ecology | Partuyarta Ngadluku Wardli Kuu, College of Science and Engineering, Flinders University, Adelaide, South Australia
- 11 Australian Research Council Centre of Excellence for Australian Biodiversity and Heritage, EpicAustralia.org.au

"The number of children adversely affected by climate change will increase not only because there will be more children, but because of the increasing number of vulnerable children" (114-116).

The aim of our document is therefore to provide the first summary of the existing evidence that population pressure has already affected children's health. We then use published novel projections of population growth to provide evidence that a large and growing human population threatens the health and wellbeing of an increasing number of children as this century progresses.

## Quantifying the global increase in population

Since civilisation began, human societies have developed new technologies allowing rapid environmental exploitation and a commensurate population expansion. The size of the global human population was around 7 million 12,000 years ago (18, 19) (Fig. 1), and for the next 8,000 years, grew at an average per-capita rate of 0.0237% year-1 to reach 232 million by year 0 AD (20) (Fig. 1). This rate progressively increased from year 0 to the current rate of 0.9% per year (19), which is more than 36 times higher and modifies a population that is over 1000 times larger than it was 12,000 years ago. Regardless, many global authorities have asserted that the world's population growth rate is slowing (19, 21), but this deceptively reassuring conclusion ignores that the decreasing component is the *per capita* rate — that since 1981, the number of new people added to the population has remained > 80 million *each year* until COVID intervened in 2020 (22) (Fig. 1). To put this in perspective, for the last four decades, the world population has increased by more than the world's entire population 12,000 years ago *every five weeks*. This 'overshoot' has strained on our planet's capacity to provide for the current human population (23), with children especially vulnerable to the environmental consequences (24, 25)



## Population growth has strained the planet's biocapacity

In 1992, Rees (26) described the concept of the 'ecological footprint', and observed that humans were taking around 60% more from their environment than the environment could sustain. With an increasing population, this figure has risen to 71% (27) and this 'ecological overshoot' causes major damage to every aspect of the natural environment (15, 28). The changes might already be irreversible (29-31), but there is agreement that even if strong action is taken immediately, the global climate will inevitably become more hostile over the coming years (30, 31). In short, our planet's ability to sustain a healthy existence for an increasing number of children and adults was passed long ago, yet our population continues to increase (5, 29).

Addressing inequity and global injustice are paramount for securing the future of children, as is recognising that high-income nations are responsible for most global consumption while being simultaneously the least vulnerable to its consequences (43). The effect of global population pressure on environmental integrity is largely due to the activities of high-income countries, so it follows that reductions in both consumption and population size are important components of reducing environmental damage (5, 44). For low- and middle-income nations, adhering to the United Nation's Sustainable Development Goal 5 would help insulate future generations of children from the consequences of environmental decay and limited health resources in response (45). Reducing infant mortality is also an important aspect of reducing fertility rates in low- and middle-income countries (46). Equitable sharing of sustainable natural resources among all nations (47) would also reduce poverty and hence, infant mortality and fertility in poorer countries (46). The economic circumstances of nations vary greatly, but the need to reduce and reverse population growth applies to all societies (5). Warnings that an aging society resulting from reducing global population will have serious adverse consequences on humanity have been proposed without supporting evidence to the contrary (28).

Why humans have done so much to improve their own situation in the short term, but so little to stop damaging the planet in the long term is a valid question. The contribution of an increasing global population to environmental damage is now well-established (15, 23, 28), (48). Population size is an inherent component of climate change, because environmental impact is the product of per capita consumption and population size. Consumption is also driven by economic factors described in the full report of the Sixth Assessment of Intergovernmental Panel on Climate Change (IPCC) (44), which stated unequivocally: "Globally, gross domestic product (GDP) per capita and population growth remained the strongest drivers of CO<sub>2</sub> emissions from fossil fuel combustion in the last decade". Why population size was not mentioned in the IPPC's summary report (30) or in that of the 27th Conference of the Parties in 2022 (11) is unclear, but could reflect the global reluctance to address population pressure (6, 41). The relationship between population size and climate change is by no means simple given the inequities in individual and national resource consumption, access to resources, and economic capacity (49, 50). If the global human population had stabilised at one or two billion (below the estimated maximal sustainable global footprint) (51), climate change would not have occurred, or at least it would have been of lower magnitude and progressed at a slower rate (31).

Although the climate-change component of environmental damage has received widespread attention and calls for action, greenhouse-gas emissions (both total and per-capita) have continued to rise almost linearly (52), which not even the COVID-19 pandemic could slow (52-54). The rapid rise in renewable energy has also not slowed this increase, a poignant demonstration of Jevon's paradox (55) - increasing efficiency in resource use tends to increase the total use of that resource. Regardless of how we generate energy, more energy consumption is likely to increase environmental damage (31), making the planet less hospitable for children. In short, the evidence that too many humans are taking too much from the planet is irrefutable, yet our total

population and consumption continue to increase much as they have over the last 50 years, and efforts to change these trajectories have had little discernible effect.

### Population pressure is already adversely affecting children's health

Major scientific and humanitarian advances have reduced infant and child mortality over recent decades (13, 56), although high mortality still occurs in low- and middle-income countries (8). Escalating environmental damage and climate change, combined with an increasing population, now threaten to reverse these improvements (1, 44). Whereas high-income countries have the resources to insulate children from some of the immediate threats, this might not be the case with further environmental deterioration. In the following sections, we summarise why low- and middle-income nations with fewer resources and higher populations are already less able to provide a healthy environment for children, and will be less able to do so in the future (57-59).

The consequences of population pressure are already worsening children's health and wellbeing. Within the family unit, too many children for the family's space or resources strain a family's economic capacity to care for the health of their children. Indeed, overcrowding measured by household size is associated with a higher rate of childhood mortality in African nations (60). At an urban scale, rapid urbanisation and overcrowding are also associated with increases in the risk of developing infectious diseases (61), and communicable (62) and non-communicable diseases (63, 64).

City size correlates with population density (65, 66), and although relationships are complex and affected by local factors (66), population density correlates with air pollution in both low- (67) and high-income (66) countries. City size has a strong influence on air quality in low- and middle-income countries (66, 67). The five African cities with the highest populations also have the highest concentrations of (particulate matter) PM2.5 (67).

## Air Pollution and Infant Mortality

Higher population density directly correlates with higher rates of air population in cities.

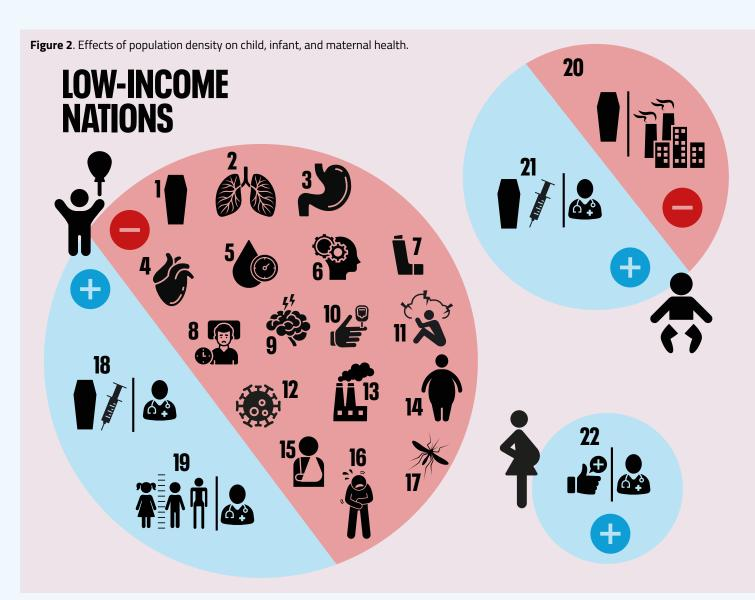
The five African cities with the highest populations also have the highest concentrations of air pollution with a score of (particulate matter) PM2.5 (67).

Air pollution is a leading cause of childhood respiratory disease and infant mortality (69, 57). Air pollution in Africa caused an estimated 449,000 additional infant deaths in 2015 alone (57).

Mega-cities in India are among the most polluted cities in the world (68). The correlation between city size, population density, and air pollution is concerning, because air pollution is a major cause of childhood respiratory disease (69) and mortality (57). For each 10  $\mu$ g m-3 increase in PM2.5, there is a 9% (95% confidence interval: 4–14%) rise in infant mortality in African countries (57). Nigeria, Democratic Republic of the Congo, and Ethiopia with high population growth had more people exposed to poor air quality in 2019 despite reductions in the use of solid fuels for cooking (67). Overall, air pollution in Africa caused an estimated 449,000 additional infant deaths in 2015 (57).

The spread of non-communicable and infectious diseases is facilitated by household overcrowding that increases with urbanisation (70). Although initially benefitting children by increasing the availability of health services (71) and reducing the prevalence of undernutrition (64), rapid urbanisation (a surrogate for high population density) increases the incidence of chronic diseases by adulthood (64), aids the rapid transmission of infectious disease (71), and is associated with increases in many infectious diseases, including pneumonia (61), diarrhoea (72), malaria (73), tuberculosis (74), yellow fever (75), Ebola (76), HIV (77), cholera (78), and many zoonotic diseases including COVID-19 (79). Hence, population pressure not only inhibits growth in children, but also increases the risks from breathing polluted air, most infectious diseases, and further pandemics.


To evaluate the relationships between population and child health in greater detail, we examined the published evidence for this. A literature search using the terms "population density" OR "population pressure" & "child health", between 2015 and 2024, identified 40 papers showing an effect of population density on child-health outcomes. A summary of results is shown in Figure 2 and the full review is available in Supplementary Appendix 1. There is evidence for many aspects of child health being affected by increasing population density, but there was a clear distinction between lower- and higherincome countries. High population density in lower-income countries is linked to both negative and positive child health outcomes; however, every positive child health outcome was facilitated by increased access to healthcare rather than a direct benefit from population density itself. Those directly related to population show increasing density worsened child health in lowerincome countries. Because most future children will be born in developing countries, there is a disproportionate negative effect of higher population densities on most children worldwide. Population density also had mixed effects on child health in higher-income countries; however, it appears that these children are buffered from many of the worst health outcomes.



## **Food Insecurity and Child Malnutrition**

With projected increases in the global population, food supply will need to increase by between 50 and 70% by 2050 to maintain the current nourishment supply worldwide, even though current food systems are unsustainable and inequitable (93, 96, 97). This increase will require 70 million hectares of additional land for planting crops, which will be lower-quality and erode biodiversity further (96, 39). But recent increases in undernourishment and the lack of additional arable land suggests that this aim can no longer be met (104). The number of undernourished people worldwide has been increasing, the latest estimates place the figure as high as 828 million (104). This disproportionately impacts children's health. Malnutrition is a leading cause of physical stunting in children, the United Nations International Children's Emergency

Fund estimated in 2022 that stunting was present in over 1 and 5 children globally. The World Health Organization has estimated that malnutrition is responsible for 45% of all childhood deaths in low- and middle-income countries (112, 113).



### **LOW-INCOME NATIONS**

#### Negative effects (red) on children

- 1. 
   mortality;
- respiratory disease;
   gastrointostinal (opt
- ↑ gastrointestinal/enteric disease;
- 4. ↑ cardiac issues;
- 5. **↑** hypertension;
- ✓ cognitive ability;
- 7. 🕈 asthma;
- 8. ↑ sleep disorders;
- 9.  $\uparrow$  neurological problems;
- 10. **↑** diabetes;
- 11. **↑** psychological distress;
- 12. ↑ COVID;
- diseases resulting from ↑ air pollution;
- 14. **↑** body mass index;
- 15. **↑** physical trauma;
- 16. **↑** typhoid;

#### **HIGH-INCOME NATIONS**

#### Positive effects (blue) on

#### children or adolescents

23. ↓ irritable bowel syndrome;

### 24. ↓ binge drinking.

#### Negative effects (red) on children

25. ↑ zoonotic disease transmission.

#### 17. ↑ vector-borne disease (e.g., dengue).

## Positive effects (blue) on children

#### 18. ↓ mortality & ↑ vaccination rate due to ↑ health care;

 ↓ stunting/wasting/underweight due to ↑ health care.

#### Negative effects on infants

20. ↑ mortality due to ↑ urbanisation.

### Positive effects (red)

#### on infants

 ✓ mortality & ↑ vaccination rate due to ↑ health care.

#### Positive effects (blue) on pregnant women

22. better maternal outcomes due to ↑ health care.

#### Positive (or equivocal) effects

#### on pregnant women

- 26. ↓ teenage pregnancy
- 27. ↑ or ↓ body mass index.

#### Negative effects (red) on infants

28. ↑ fungal contamination of human milk.

## Larger populations will adversely affect all future children

Despite high-income countries having more capacity to buffer children from future shocks, overcrowding can reduce access to green space and erode mental health and wellbeing (80-82), increase pre-term births (83), harm lung function (80), and lead to more respiratory diseases (84). Australia is an example of a high-income nation with a high net immigration rate; overall, its population growth exceeded 1.5% per year prior to the COVID-19 pandemic (85), and increased to 2.4% thereafter (86). Australia, like many resource-rich countries, relies on immigration to maintain and expand its economy, and its population will more than triple by the end of the century if the current growth rate continues (85, 87). To feed over 70 million people will be difficult given that Australia currently produces enough food to feed around 60 million people (88), a precarious situation given the country's relatively infertile and fragile soils (89, 90) and the compounding negative effects of climate change on crop yields (91-93) (94). Australia might therefore be unable to feed its own population by

2100 (88). A decline in Australia's food production would have serious global consequences, because it currently exports 72% of its food production (95) and its status as a major global food supplier would cease by 2050 (92, 94).

With projected increases in the global population, food supply will need to increase by between 50 and 70% by 2050 to maintain the current nourishment supply worldwide (93), even though this supply (or at least, its equitable distribution) is already inadequate (96, 97). This increase will require 70 million hectares of additional land for planting crops (96), which will be lower-quality and require more resources to maintain yields (including irrigation), thereby eroding biodiversity further (39). Whether such an increased rate of production is possible in the face of climate change is uncertain, because yields will also decline with warming (98-102). Because 80-90% of irrigation potential is already realised, expansion is limited in the face of potential reductions in precipitation (96). Technology has slowed the time to reach the point where food demand outstrips available arable land, leading some to downplay (35) or



disregard whether this will occur (35, 36). The 'green revolution's' improvements in agricultural technology aimed to reduce undernourishment by striking a balance between growth in population and food production (103), but the recent increase in undernourishment and the lack of additional arable land suggests that this aim can no longer be met (104). This situation is not helped by meat consumption continuing to increase (105), despite the higher environmental costs of its production (105). Based on current evidence, avoiding further increases in malnutrition and stunting in young children, with its consequent associated increases in child mortality from other diseases (106, 107), will be difficult to avoid.

Children in low- and middle-income nations will be most affected by future increases in population because they live in the places where population growth is highest (108), the environment is most fragile, agricultural production is the lowest worldwide (109), and economic resources to address these issues are most limited. Indeed, a study examined comprehensive data from every African country, including an environmental performance index to quantify environmental damage (110), to produce strong evidence that environmental degradation driven by high population growth rates impairs child health (60). However, the predicted scale and nature of future impacts will depend on many interacting factors, including the success of interventions to reduce environmental damage, economic development, national and international environmental policies, and public-health initiatives.

If the availability of the resources required to maximise health does not increase proportionally to population growth, the health of children will decline. The number of undernourished people worldwide had been gradually reducing to an estimated 573.3 million in 2017, but then increased to 767.9 million in 2021, a 33.9% increase in 4 years (104); the latest estimates, that include effects of the COVID-19 pandemic, place the figure as high as 828 million (104). The Food and Agriculture Organization's recent report also estimates that that the COVID-19 pandemic added 79 million people to the previous estimates of those undernourished (104). The United Nations International Children's Emergency Fund estimated in 2022 that stunting was present in 22.3% of children under 5 years of age globally, and in 33.5%, 28.1%, 8.3%, and 4.0% in low-, lower-middle, upper-middle, and high-income countries, respectively, and 31.5% of children in sub-Saharan Africa (111). Their reports have expressed concern regarding Sustainable Development Goal 2.2 relating to stunting (13, 99).

The World Health Organization has estimated that malnutrition is responsible for 45% of all childhood deaths in low- and middle-income countries (112, 113), because malnutrition increases mortality from infectious diseases, especially acute respiratory infections (106, 107). Malnutrition in parts of sub-Saharan Africa is also a driver of low educational status and economic damage (102), and both these outcomes will feed back to erode children's health (102).

# Relationships between population pressure, climate change, and child health

The number of children adversely affected by climate change will increase not only because there will be more children, but because of the increasing number of vulnerable children (114-116). The latest Intergovernmental Panel on Climate Change report states with "very high confidence" that climate change has already harmed children's health, including most aspects of their physical and mental health (2, 117). Indeed, a deteriorating environment will have adverse effects on most organ systems (118) rising ambient temperature and more frequent and intense heat waves, as well as worsening air pollution increase medical problems in children (119). The effects of climate change on children's health has been summarised recently in the first meta-analysis of all available published evidence (4). The greatest effects were in increases in preterm births and respiratory disease (4). Individual studies have also shown increases in preterm births (120-122), as well as respiratory infections (123, 124), asthma (114, 115, 125, 126), kidney damage (127, 128), diabetes (129-132),

diarrhoeal diseases (125, 133, 134), malaria (135), presentations to emergency departments (126, 136–138), heat stroke, organ failure (139, 140), and mental health problems (119, 141). Even more concerning, the concentration of atmospheric  $CO_2$  expected by 2100 could directly damage mammalian brain and respiratory development prior to birth (142, 143).

Adverse perinatal outcomes worsen with climate change. The risk of preterm birth is already higher in low- and middle-income countries (120, 144) and is projected to increase (144). Globally, the risk increases with ambient temperature and heatwaves (4, 83, 122, 144, 145), and with lower socio-economic status (120). Preterm birth is a major contributor to infant mortality and lifelong health problems, including neurological impairment, chronic respiratory impairment, reduced growth, and other disorders (144, 146). Little is known about the pathophysiological mechanisms by which high temperatures increase preterm births, but a thermoregulatory problem in pregnant women exposed to extreme heat resulting in aberrant inflammatory responses has been proposed (147), and cortisol-induced uterine

activity due to prostaglandin release has also been postulated (120, 148). More research to improve understanding of these mechanisms to develop strategies to mitigate the risk is required (147). In the meantime, resources are already scarce for maintaining children's health in low- and middleincome nations (1, 144), so a rapidly increasing population combined with climate change will *ipso facto* exacerbate preterm birth rates and further increase infant and child mortality (144).

Children's respiratory health is particularly vulnerable to population pressure and climate change (66, 67, 69, 106, 107). Globally, high temperatures increase the risk of respiratory disease in children (4). In Indonesia, Brazil, and India, high humidity increases the prevalence of childhood pneumonia (149). Pollutant exposure associated with climate change correlates with an increase in the prevalence of asthma, atopic dermatitis, and allergic rhinitis (150, 151). Air pollution is responsible for an estimated 236,000 deaths in the first month of life of newborns in Africa, and with 14% of all deaths in children under the age of 5 across that continent (67). Extreme temperature exposure and heat waves



have also been associated with increased paediatric presentations to hospital for asthma in Australia (152), USA (119, 153), and South Africa (116). Child health will deteriorate as the climate changes, but this relationship is complex and influenced by many confounding factors, such as existing local climate conditions, infrastructure, and socioeconomic status (154, 155).

Climate change already strains systems that are essential for maintaining good child health, but particularly on those unable to cope with current numbers of children (1). Climate change also reduces food security (94), forces migration (156), and increases conflict (157). The latter leads to malnutrition, fewer educational opportunities for children, and more barriers to receiving health care (157). For every 1 °C increase in temperature, wheat production is expected to decline by 6% (158); hence, climate change and a rising population will increase the number of children suffering from malnutrition. In Ethiopia, a 1°C increase in average ambient temperature during pregnancy is associated with a 28% rise in the risk of developing stunting during early life (159). This could be explained, at least in part, by temperature-driven reduction in crop yields that weaken food security integral to sustaining maternal and neonatal nutrition. Low- and middle-income nations that already have poor food security will be at greater risk of facing the poor health outcomes associated with climate change.

We examined the relationship between the numbers of children born in each country for the remainder of the century and the children's climate risk index (160, 161) and demonstrated a positive relationship between countries with the most children born and a higher child climate risk index (figure 3). This shows that, in general, countries where the climate risk is highest are those with the greatest numbers of children born.

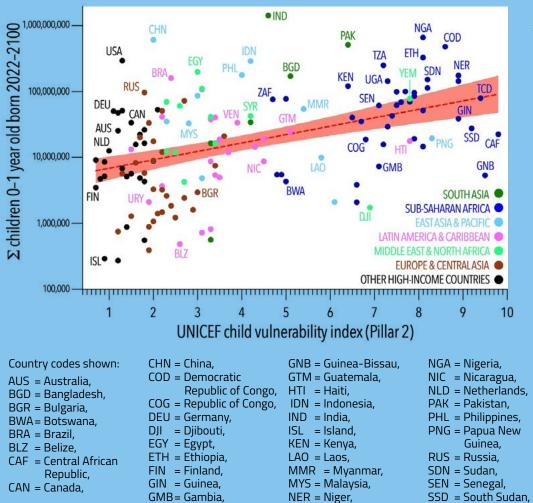


Figure 3. Number of children < 1 years old expected to be born and survive between 2022 and 2100 compared to the UNICEF child vulnerability score.

SYR	=	Syria,
TCD	=	Chad,
ΓZΑ	=	Tanzania
UGA	=	Uganda,
URY	=	Uruguay

- USA = United States,
- VEN = Venezuela,
- YEM = Yemen,
- ZAF = South Africa.

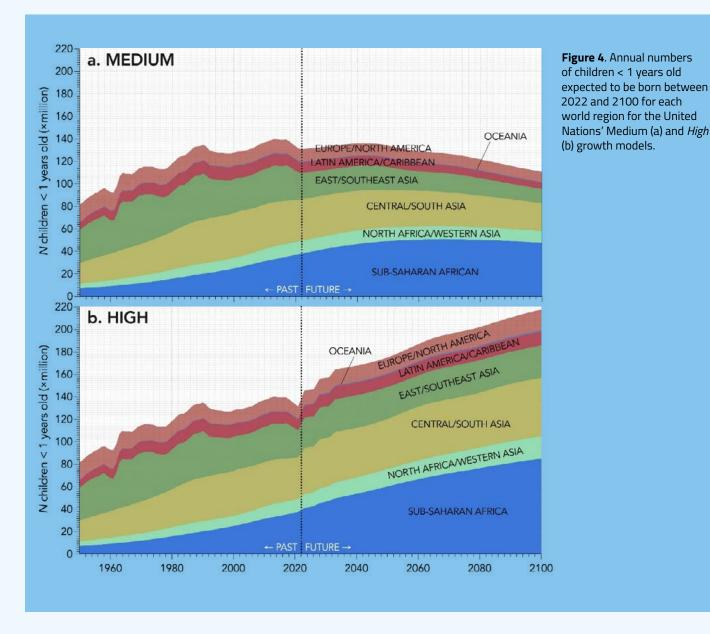
## Most children born this century will live in the poorest regions

To quantify the scale of the problem that increasing population growth will have on future children, we calculated the number of infants projected to be born this century and the regions and countries where they will be born. We used open source projections for this century produced by the United Nations (22) for all projections. The United Nations' *Medium* and *High* population growth models (162) predict 9.91 billion and 14.49 billion children, respectively will be born globally between 2023 and 2100 (Figure 4). For comparison, there were 134 million children born globally in 2021 (163), and there were 2.01 billion children aged 0–14 years in the world in 2022 (164).

The region with the highest number of births is sub-Saharan Africa, where between 3.75 billion (*Medium*) and 5.13 billion (*High*) children are predicted to be born by 2100 (Figure 4), followed by Central/South Asia (2.44 billion to 3.67 billion, respectively), East/Southeast Asia (1.41 billion to 2.22 billion), North Africa/Western Asia (0.89 to 1.29 billion), Europe/North America (0.78 to 1.19 billion), Latin America/Caribbean (0.58 to 0.90 billion), and Oceania (0.06 to 0.09 billion).

Sub-Saharan Africa is by far the poorest region in the world (162), where 22 (45.8%) of the 48 countries therein are classified as 'low-income' and 41 (85.4%) are classified as low- or lowermiddle income. Sub-Saharan Africa also includes 22 of the world's 26 low-income countries (165). The region where the highest number of children will be born this century is also by far the poorest (see also Fig. 5). With the forecasted numbers of children in the poorest regions, there is no consideration in the United Nation's infant mortality projections for increasing mortality due to the consequences of not being able to feed these additional children (8). The problem for children in regions such as sub-Saharan Africa is not just in increased numbers to feed, it also includes the consequences of the projected decrease in crop yields as the climate deteriorates this century (98-102).





### Interrelationships between population increase, poverty, and infant death

Poverty is a well-established predictor of infant and child mortality (166–169), so to determine which regions will have the highest burden of child mortality, we need to control for relative poverty among nations. Further, larger populations will *ipso facto* produce more child mortalities over any time frame, so we also need to correct for population size when comparing regions or nations for the future burden of child mortality. We obtained national poverty data from the World bank (data.worldbank.org), measured as the poverty headcount ratio at national poverty lines (i.e., proportion of the population living below national poverty lines for the most recent available year for each country, expressed on the logit scale to linearise the data). We then summed the projected number of child (0–1 years old) mortalities from 2022 to 2100 from United Nations World Population Prospects 2022 (number of deaths by single age) under the *Medium* projection variant (population.un.org/wpp). We divided the sum of projected child (0–1 years old) deaths from 2022 to 2100 by the number of 0-1-year olds projected to be born in 2100 by country to control for relative population size (expressed on the square-root scale to linearise the data).

Figure 6 shows the relationship between the population size-standardised total number of child deaths as a function of national poverty.

As hypothesised, there is a strong relationship (R2 = 0.54) between the number of projected child deaths and poverty (Fig. 6). However, the more interesting outcome of this relationship is where individual countries sit relative to this expected positive relationship — countries with high positive residuals (above the line of best fit) are predicted to experience many more child deaths over the remainder of the century than their poverty or population size would otherwise predict, whereas those countries with negative residuals (below the line of best fit) are predicted to have far fewer child deaths than their poverty or population size would otherwise predict. Countries such as Nigeria, Chad, Lesotho, Guinea, Sierra Leone, Central African Republic, South Sudan, and Pakistan have much higher predicted child deaths than their poverty or population sizes would otherwise predict. In contrast, countries like Uzbekistan, Mozambique, Madagascar, Rwanda, Malawi, and Tanzania have much fewer (visualised spatially in Fig. 7).

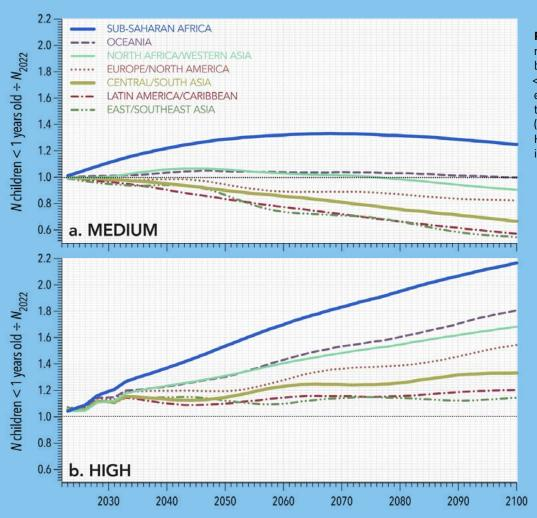
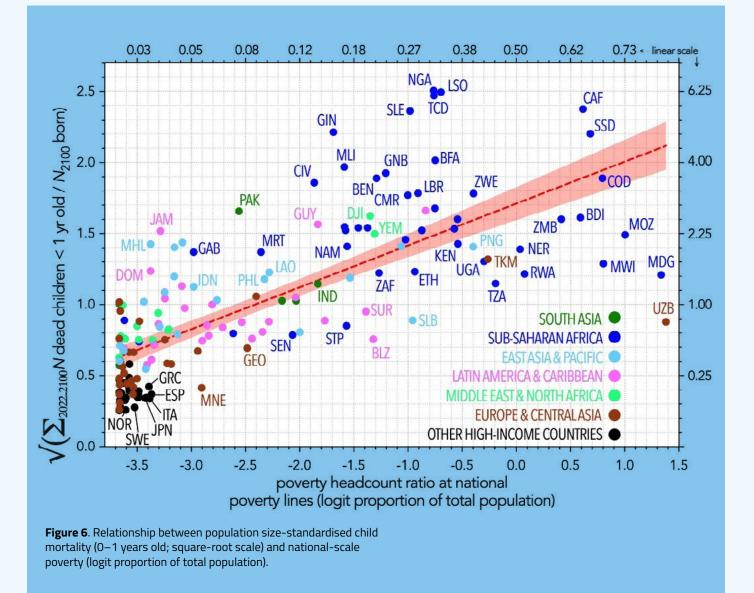
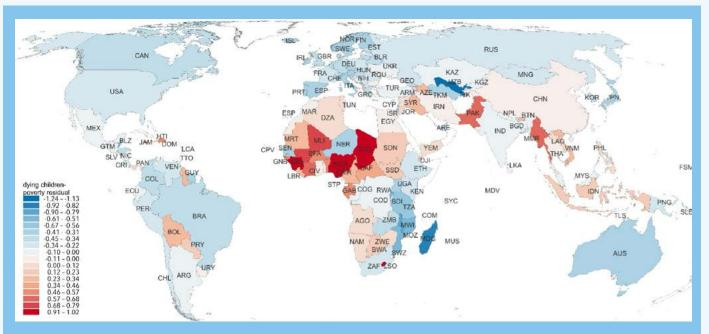


Figure 5. Projected annual ratio of children < 1 years old born to number of children < 1 years old born in 2022 for each world region based on the United Nations' *Medium* (a) and *High* (b) growth models. Horizontal black dotted line indicates a ratio = 1.



Country codes shown:	DOM= Dominican	JAM = Jamaica	NAM= Namibia	STP = Sao Tome and	
BDI = Burundi	Republic	JPN = Japan	NER = Niger	Principe	
BEN = Benin	ESP = Spain	KEN = Kenya	NGA = Nigeria	SUR = Suriname	
BFA  = Burkina Faso	ETH = Ethiopia	LAO = Laos	NOR = Norway	SWE = Sweden	
BLZ = Belize	GAB = Gabon	LBR = Liberia	PAK = Pakistan	TCD = Chad	
CAF = Central African	GEO = Georgia	LSO = Lesotho	PHL = Phillipines	TKM = Turkmenistan	
Republic	GIN = Guinea	MDG= Madagascar	PNG = Papua New	TZA = Tanzania	
CIV = Côte d'Ivoire	GNB = Guinea-Bissau	MHL = Marshall Islands	Guinea	UGA = Uganda	
CMR = Cameroon	GRC = Greece	MLI = Mali	RWA= Rwanda	UZB = Uzbekistan	
COD = Democratic	GUY = Guyana	MNE = Montenegro	SEN = Senegal	YEM = Yemen	
Republic of	IDN = Indonesia	MOZ = Mozambique	SLB = Solomon Islands	ZAF = South Africa	
Congo	IND = India	MRT = Mauritania	SLE = Sierra Leone	ZMB = Zambia	
DJI = Djibouti	ITA = Italy	MWI = Malawi	SSD = South Sudan	ZWE = Zimbabwe	

Averaging the residuals of the relationship shown in Figure 6 by region indicates which regions will have the highest burden of child mortality after poverty and population size are taken into account (Fig. 8). This summary analysis indicates that sub-Saharan Africa is still the region with the greatest burden of child mortality. Latin America/Caribbean is a region with an approximately expected burden of child mortality. Whereas other high-income nations and Europe/ Central Asia will have fewer child deaths than otherwise expected (Figure 8).



**Figure 7**. World map of the residuals from the relationship in Figure 5 – the redder the colour, the higher the poverty- and population-standardised child mortality; the bluer, the lower the poverty- and population-standardised child mortality (see residuals in Fig. 6).

Country codes shown: AGO = Angola ARG = Argentina ARE = United Arab Emirates ARM = Armenia AUS = Australia AZE = Azerbaijan BDI = Burundi BEN = Benin BFA = Burkina Faso BGD = Bangladesh BIH = Bosnia and Herzegovina BLR = Belarus BLZ = Belize BOL = Bolivia BRA = Brazil BTN = Bhutan BWA = Botswana CAF = Central African Republic CAN = Canada CHE = Switzerland CHL = Chile CHN = China CIV = Côte d'Ivoire CMR = Cameroon

COD = Democratic Republic of Congo COG = Congo COL = Colombia COM = Comoros CPV = Cabo Verde CRI = Costa Rica CYP = Cyprus DEU = GermanyDJI = Djibouti DOM= Dominican Republic DZA = AlgeriaECU = Ecuador EGY = Egypt ESP = Spain EST = Estonia ETH = Ethiopia FIN = Finland FRA = France FSM = Micronesia GAB = Gabon GBR = United Kingdom GEO = Georgia GIN = Guinea GNB = Guinea-Bissau GRC = Greece GTM = Guatemala

GUY = Guyana HUN = Hungary HTI = Haiti IDN = Indonesia IND = India IRL = Ireland IRN = Iran ISL = Iceland ISR = Israel ITA = Italy JAM = Jamaica JOR = Jordan JPN = Japan KAZ = Kazakhstan KGZ = Kyrgyzstan KEN = Kenya KOR = Korea LAO = LaosLBR = Liberia LCA = Saint Lucia LKA = Sri Lanka LSO = Lesotho MAR = Morocco MDG = Madagascar MDV = Maldives MEX = Mexico MHL = Marshall Islands MLI = Mali MMR = Myanmar

MNE = Montenegro MNG= Mongolia MOZ = Mozambique MRT = Mauritania MUS = Mauritius MWI = Malawi MYS = Malavsia NAM= Namibia NER = Niger NGA = Nigeria NIC = Nicaragua NOR = Norway NPL = Nepal PAK = Pakistan PAN = Panama PER = Peru PHL = Phillipines PNG = Papua NewGuinea PRT = Portugal PRY = Paraguay ROU = Romania RUS = Russia RWA= Rwanda SDN = SudanSEN = Senegal SLB = Solomon Islands SLE = Sierra Leone SLV = El Salvador

SWE = Sweden SWZ = Eswatini SYC = Seychelles SYR = Syria TCD = Chad THA = Thailand TKM = Turkmenistan TTO = Trinidad and Tobago TUR = Türkiye TZA = Tanzania UGA = Uganda

SSD = South Sudan

SUR = Suriname

STP = Sao Tome and

Principe

UKR = Ukraine

URY = Uruguay

USA = United States UZB = Uzbekistan

VEN = Venezuela

- VNM= Vietnam
- YEM = Yemen
- ZAF = South Africa
- ZMB = Zambia

ZWE = Zimbabwe

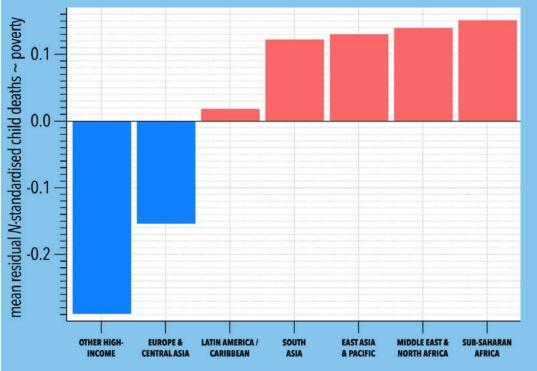


Figure 8. Mean residuals (across countries) of the relationship between population size-standardised child deaths predicted from 2022 to 2100 and national poverty (see Fig. 6) by major global region. Blue (mean negative residual) bars indicate the regions with lower-than-predicted child deaths, and red bars (mean positive residual) indicate regions with higher-thanpredicted child deaths.

## Assessing the effects of population pressure on future children

To determine the risks for future children and provide the opportunity to counter serious threats, accurate information on the outlook for their health and wellbeing is essential. For assessing risk, infant mortality is an important index of a society's ability to protect children's health. To produce projections of infant mortality from 2022 to 2100, the United Nations used their own Medium fertility variant for population growth (22) and fitted a smoothed line to previous data on infant mortality for each country, and then extrapolated this to 2100 (8). This methodology assumes a business-as-usual expectation that the pattern of decreasing infant mortality over the last few decades will continue unchanged into the future. It relies on retrospective mortality data and does not consider the increasing risks to infants as population rises and the expectation of increasing risks to children as climate change worsens (2, 44, 117). Hence, the United Nations' methodology will inevitably underestimate the number of children who will die this century.

Although United Nations' data on infant mortality rates show a continuing decline to 2021 under the *Medium* projection variation (170), the time when improvements to health are reversed by climate change and population pressure might have already arrived, as recent evidence suggests that infant mortality is already increasing in countries from several different regions. For example, recent increases have been observed in both the United States and France (171, 172), as well as in India, Madagascar, Cambodia, Nepal, and the Philippines (173).

## Access to quality family planning benefits children's health

A proven approach to reducing fertility is to give all men and women access to free, voluntary, culturally sensitive, locally appropriate, quality family planning services. Such access allows prospective parents to choose the size of their family and is considered a human right (16). Even though this is part of the United Nations' Sustainable Development Goal 3.7 (174) and has been supported by the World Health Organization (16, 175), the unmet need has received less attention than climate change. According to a World Bank report, the intervention of meeting 90% of the unmet need for contraception alone in 2015 would have reduced annual global births by 28 million and averted 440,000 neonatal and 473,000 child deaths (176). Because countries with unmet contraception needs (177) are those with the highest fertility rates and the highest population growth (178), these numbers will increase over coming decades. With the likely decline in health as continuing rapid population growth in these countries outstrips resource availability, the true increase in neonatal and child deaths will be much greater. Reduced fertility will therefore help to protect future children from early death or a life of ill health.


Several factors beyond access to quality family planning are associated with lower fertility rates. These include higher maternal education (179), lower infant mortality (180), greater socio-economic prosperity (181), and lower religious adherence (182). Although these associations have often been interpreted as causal (179, 183), there are many potential confounding interactions. For example, women who are more educated are likely to be more prosperous than those who less-educated, and the relationship between high infant mortality and high fertility can be bi-directional in causality, because high infant mortality can increase fertility, whereas higher fertility can increase infant mortality (184-186). The evidence that fertility declines as soon as quality family planning is available is extensive, with poignant examples from Bangladesh (187-189), Kenya (190), and Iran (191, 192). At the country scale, lower fertility is related to lower infant mortality, lower household size, and increased access to contraception, each of these being more important than either female education or religious adherence (180).

There have been no modelled projections of the effects of various scenarios for increasing the availability of family planning in countries with unmet needs of contraception on infant mortality,

## Family Planning for Women and Children's Health

Shortfalls in sexual and reproductive healthcare funding have meant an estimated 257 million women of child-bearing age worldwide still face an unmet need for family planning and safe, modern contraceptives. If urgent action is not taken, the number of women with unmet need for family planning will rise due to population growth outpacing the expansion of family planning services.

According to a World Bank report, the intervention of meeting 90% of the unmet need for contraception alone in 2015 would have reduced annual global births by 28 million and averted 440,000 neonatal and 473,000 child deaths (176).





while simultaneously considering resource and nutrition limitation and climate change. Demonstrating the importance of this issue to the health of future children would provide compelling evidence for a much greater focus on implementing the introduction of high-quality family planning across the globe to reduce deaths and suffering in future generations of children.

### Future prospects for children

We have provided the first summary of the evidence that population pressure is adversely affecting children and that further increases in population will have increasingly serious consequences for children in the future unless substantial measures are taken to reverse population growth. Our analyses emphasise that most children born this century will be in sub-Saharan Africa and Central/South Asia where malnutrition is already high, the capacity to increase crop yields is low, and the impacts of climate change on child health are high and already contributing to infant mortality. Low-income nations have the fewest resources to protect higher numbers of children from the effects of population pressure and the deteriorating climate. We also emphasise that the need to address population to protect future children must include wealthy, highconsumption nations. Achieving a sustainable global population size is essential if the future of prosperous and healthy human societies on this planet is to be secured. If we want to be responsible global custodians, respecting the rights of current and future children to a healthy life is essential. Transferring this message broadly could reduce unnecessary deaths in infants and children and assist in mitigating environmental damage. More discussion of future child health would also assist in finding ethical means to bend down the trend in global population. The need for high-quality and wideranging research to determine what is needed to provide a healthy environment for future children is one of the greatest unmet needs for global health research.

### Executive Summary References

- Child mortality and causes of death (2025) World Health Organization. Available at: https://www.who. int/data/gho/data/themes/topics/topic-details/GHO/ child-mortality-and-causes-of-death (Accessed: 18 November 2024).
- Ahinkorah, B.O. (2021) Under-5 mortality in sub-Saharan africa: Is maternal age at first childbirth below 20 Years a risk factor?, BMJ open. Available at: https:// pmc.ncbi.nlm.nih.gov/articles/PMC8487196/ (Accessed: 18 November 2024).
- United Nations Department of Economic and Social Affairs (2023) *Poverty and inequality, UN iLibrary*. Available at: https://www.un-ilibrary.org/ content/books/9789210052467c014 (Accessed: 18 November 2024).
- iv. World Health Organisation. (2014) Available at: https://apps.who.int/iris/bitstream/ handle/10665/112320/WHO\_RHR\_14.08\_eng.pdf (Accessed: 18 November 2024).
- v. Lewis J.Z. Weeda, Corey J.A. Bradshaw, Melinda A. Judge, Chitra M. Saraswati, Peter N. Le Souëf (2024) How climate change degrades child health: A systematic review and meta-analysis, Science of The Total Environment. Available at: https:// www.sciencedirect.com/science/article/pii/ S0048969724010830?via%3Dihub (Accessed: 18 November 2024).
- vi. Contraception (2023) World Health Organization. Available at: https://www.who.int/health-topics/ contraception#tab=tab\_1 (Accessed: 18 November 2024).
- Trump signs order to reinstate 'global gag rule' on abortion aid (2025) The Guardian. Available at: https:// www.theguardian.com/us-news/2025/jan/24/ trump-order-abortion (Accessed: 13 February 2025)
- viii. UNICEF Girls' education Available at: https://www. unicef.org/education/girls-education (Accessed: 18 November 2024).
- ix. IPCC. Climate Change 2022: Impacts, Adaptation and Vulnerability (2022) Available at: https://www.ipcc.ch/ report/ar6/wg2/downloads/report/IPCC\_AR6\_WGII\_ FinalDraft\_FullReport.pdf (Accessed: 18 December 2024).

### References

- Watts N, Amann M, Arnell N, Ayeb-Karlsson S, Belesova K, Boykoff M, et al. The 2019 report of The Lancet Countdown on health and climate change: ensuring that the health of a child born today is not defined by a changing climate. Lancet. 2019;394(10211):1836-78.
- II IWG. IPCC Climate Change 2022 Impacts, Adaptation and Vulnerability, Summary for Policymakers. 2022.
- 3. WHO. Climate change and health. World Health Organization; 2021.
- Weeda LJZ, Bradshaw CJA, Judge MA, Saraswati CM, Le Souëf PN. How climate change degrades child health: A systematic review and meta-analysis. Science of The Total Environment. 2024:170944.
- Crist E, Ripple WJ, Ehrlich PR, Rees WE, Wolf C. Scientists' warning on population. The Science of the total environment. 2022;845:157166.
- Kopnina H, Washington H. Discussing why population growth is still ignored or denied. Chinese Journal of Population Resources and Environment. 2016;14(2):133-43.
- 7. Ehrlich PR. Why no mention of overpopulation in talk of food systems? Nature. 2021;598(7880):257.
- World population prospects: Infant mortality rate, for both sexes combine (infant deaths per 1,000 live births) [Internet]. United Nations Population Division. 2022. Available from: https://data.un.org/Data. aspx?d=PopDiv&f=variableID%3A77.
- 9. Ahdoot S, Pacheco SE. Global Climate Change and Children's Health. Pediatrics. 2015;136(5):e1468-84.
- Davis SJ, Lewis NS, Shaner M, Aggarwal S, Arent D, Azevedo IL, et al. Net-zero emissions energy systems. Science. 2018;360(6396).
- COP27. Summary of Global Climate Action at COP 27. Global Climate Action, United Nations Climate Change; 2022.
- COP15. COP15: Nations adopt four goals, we targets for 2030 in landmark UN biodiversity agreement. 2022 19 November 2022.
- 13. UN. The Sustainable Development Goals Report 2022. Department of Economic and Social Affairs (DESA); 2022.
- Bradshaw CJA, Strona G. Children born today will see literally thousands of animals disappear in their lifetime, as global food webs collapse2022. Available from: https://theconversation.com/children-borntoday-will-see-literally-thousands-of-animalsdisappear-in-their-lifetime-as-global-food-webscollapse-196286.
- Bradshaw CJA, Ehrlich PR, Beattie A, Ceballos G, Crist E, Diamond J, et al. Underestimating the Challenges of Avoiding a Ghastly Future. Frontiers in Conservation Science. 2021;1(9).
- WHO. Ensuring human rights within contraceptive service delivery: implementation guide. World Health Organization; 2015.
- Prata N, Fraser A, Huchko MJ, Gipson JD, Withers M, Lewis S, et al. Women's empowerment and family planning: a review of the literature. J Biosoc Sci. 2017;49(6):713-43.
- Klein Goldewijk K, Beusen A, van Drecht G, de Vos M. The HYDE 3.1 spatially explicit database of human-induced global land-use change over the past 12,000 years. Global Ecology and Biogeography. 2011;20(1):73-86.
- 19. United Nations DoEaSA, Population Division. World Population Prospects 2019 Aggregates. 2019.
- 20. Roser M, Ritchie H, Ortiz-Ospina E, Rodes-Guirao L. World Population Growth. OurWorldInData.org2013.
- 21. UN. 9.7 billion on Earth by 2050, but growth rate slowing, says new UN population report. 2019.

- World Population Prospects 2022 [Internet]. United Nations, Department of Economic and Social Affairs, Population Division. 2022 [cited 10 November 2022]. Available from: https://population.un.org/wpp/ Download/Standard/MostUsed/.
- Rees WE. The human eco-predicament: Overshoot and the population conundrum. Vienna Yearbook of Population Research. 2023;21:1-19.
- 24. UNICEF. Prospects for Children in the Polycrisis: A 2023 Global Outlook. 2023.
- Pronczuk J, Surdu S. Children's environmental health in the twenty-first century. Ann N Y Acad Sci. 2008;1140:143-54.
- Rees WE. Ecological footprints and appropriated carrying capacity: what urban economics leaves out. Environment and Urbanization. 1992;4(2).
- 27. Network GF. Ecological Footprint of Countries 2022. 2022.
- Saraswati CM, Judge MA, Weeda LJZ, Bassat Q, Prata N, Le Souëf PN, et al. Net benefit of smaller human populations to environmental integrity and individual health and wellbeing. Frontiers in public health. 2024;12.
- Barnard P, Moomaw WR, Fioramonti L, Laurance WF, Mahmoud MI, O'Sullivan J, et al. World scientists' warnings into action, local to global. Sci Prog. 2021;104(4):368504211056290.
- IPCC. IPCC, 2021: Summary for Policymakers. In: Climate Change 2021: The Physical Science Basis. Contribution of Working Group I to the Sixth Assessment Report of the Intergovernmental Panel on Climate Change. Intergovernmental Panel on Climate Change; 2021 9 August 2021.
- Seibert MK, Rees WE. Through the Eye of a Needle: An Eco-Heterodox Perspective on the Renewable Energy Transition. Energies. 2021;14:4508.
- 2022. Overpopulation, Situation in which the number of individuals of a given species exceeds the number that its environment can sustain.
- Kerem N. The Pursuit of Rights and Choices for All2022 3 November 2022. Available from: https:// www.un.org/en/un-chronicle/pursuit-rights-andchoices-all-0.
- Pirani S. The populationists' ghastly future. The Ecologist [Internet]. 2021. Available from: https:// theecologist.org/2021/may/28/populationistsghastly-future.
- Bookchin M. The Population Myth2010 3 November 2022. Available from: https://theanarchistlibrary.org/ library/murray-bookchin-the-population-myth.
- 36. Piper K. We've worried about overpopulation for centuries. And we've always been wrong. Vox2019.
- Bluwstein Jea. Commentary: Underestimating the challenges of avoiding a ghastly future. Front Converv Sci. 2021.
- Maynard R. Overpopulation denial syndrome. Ecological Citizen. 2021;5(1):epub-044.
- Strona G, Bradshaw CJA. Coextinctions dominate future vertebrate losses from climate and land use change. Sci Adv. 2022;8(50):eabn4345.
- The Human Ecological Predicament: Wages of Self-Delusion [press release]. Millennium Alliance for Humanity, Standford University2017.
- Washington H, Lowe I, Kopnina H. Why Do Society and Academia Ignore the 'Scientists Warning to Humanity' On Population? Journal of Futures Studies. 2020;25((1)):93-106.
- Rees WE. Overshoot: Cognitive obsolescence and the population conundrum. Population and Sustainability 2023;7(1).
- Saeed S, Makhdum MSA, Anwar S, Yaseen MR. Climate Change Vulnerability, Adaptation, and Feedback Hypothesis: A Comparison of Lower-Middle, Upper-Middle, and High-Income Countries. Sustainability (Switzerland). 2023;15(5 C7 - 4145).
- 44. IPPC. IPCC Sixth Assessment Report. 2022.

- 45. Guerra S, Roope LS, Tsiachristas A. Assessing the relationship between coverage of essential health services and poverty levels in low- and middleincome countries. Health policy and planning. 2024.
- 46. Bradshaw CJA, Perry C, Saraswati CM, Judge M, Heyworth J, Le Souëf PN. Lower infant mortality and access to contraception reduce fertility in low- and middle-income nations. medRxiv2021.
- Hickel J, O'Neill DW, Fanning AL, Zoomkawala H. National responsibility for ecological breakdown: a fair-shares assessment of resource use, 1970-2017. The Lancet Planetary health. 2022;6(4):e342-e9.
- Bradshaw C, Judge M, Blumstein D, Ehrlich P, Dasgupta A, Wackernagel M, et al. Global Human Population Ended Self-Facilitation in the 1950s. SSRN. 2024.
- 49. Ehrlich PR, Holdren JP. Impact of population growth. Science. 1971;171(3977):1212-7.
- Owusu P, Asumadu-Sarkodie S. A review of renewable energy sources, sustainability issues and climate change mitigation. Cogent Engineering. 2016;3(1):1157990.
- 51. Rees WE, Wackernagel M. The shoe fits, but the footprint is larger than earth. PLoS Biol. 2013;11(11):e1001701.
- Cape Grim Greenhouse Gas Data [Internet].
   Commonweath Scientific and Industrial Research Organisation. 2023 [cited 29 January 2024]. Available from: https://capegrim.csiro.au/.
- Latest Cape Grim greenhouse gas data [Internet].
   2022 [cited 10 November 2022]. Available from: https://www.csiro.au/en/research/naturalenvironment/atmosphere/latest-greenhouse-gasdata.
- IEA. Global Energy Review: CO<sub>2</sub> Emissions in 2021 Global emissions rebound sharply to highest ever level. International Energy Agency; 2022.
- Sorrell S. Jevons' Paradox revisited: The evidence for backfire from improved energy efficiency. Energy Policy. 2009;37(4):1456-69.
- 56. Sharrow D, Hug L, You D, Alkema L, Black R, Cousens S, et al. Global, regional, and national trends in under-5 mortality between 1990 and 2019 with scenario-based projections until 2030: a systematic analysis by the UN Inter-agency Group for Child Mortality Estimation. The Lancet Global health. 2022;10(2):e195-e206.
- Heft-Neal S, Burney J, Bendavid E, Burke M. Robust relationship between air quality and infant mortality in Africa. Nature. 2018;559(7713):254-8.
- Burke M, Heft-Neal S, Bendavid E. Sources of variation in under-5 mortality across sub-Saharan Africa: a spatial analysis. The Lancet Global health. 2016;4(12):e936-e45.
- 59. Das Gupta M. Population, Poverty, and Climate Change. Washington, DC: World Bank; 2013.
- Bradshaw CJA, Otto SP, Mehrabi Z, Annamalay AA, Heft-Neal S, Wagner Z, et al. Testing the socioeconomic and environmental determinants of better child-health outcomes in Africa: a cross-sectional study among nations. BMJ Open. 2019;9(9):e029968.
- Cortes-Ramirez J, Wilches-Vega JD, Paris-Pineda OM, Rod JE, Ayurzana L, Sly PD. Environmental risk factors associated with respiratory diseases in children with socioeconomic disadvantage. Heliyon. 2021;7(4):e06820.
- Aaby P, Bukh J, Lisse IM, Smits AJ. Spacing, crowding, and child mortality in Guinea-Bissau. Lancet. 1983;2(8342):161.
- 63. Unwin N, Alberti K. Chronic non-communicable diseases. Annals of Tropical Medicine & Parasitology. 2006;100(5-6):455-64.
- 64. Eckert S, Kohler S. Urbanization and health in developing countries: a systematic review. World Health Popul. 2014;15(1):7-20.

- Craig J, Haskey J. The Relationships Between the Population, Area, and Density of Urban Areas. Urban Studies. 1978;15(1):101-7.
- Borck R, Schrauth P. Population density and urban air quality. Regional Science and Urban Economics. 2021;86:103596.
- 67. SOGA. The state of air quality and health impacts in Africa. Boston: State of Global Air Initiative (SOGA) and IHME; 2022.
- Kaur R, Pandey P. Air Pollution, Climate Change, and Human Health in Indian Cities: A Brief Review. Frontiers in Sustainable Cities. 2021;3.
- 69. Brumberg HL, Karr CJ. Ambient Air Pollution: Health Hazards to Children. Pediatrics. 2021;147(6).
- Chipeta MG, Kumaran EPA, Browne AJ, Hamadani BHK, Haines-Woodhouse G, Sartorius B, et al. Mapping local variation in household overcrowding across Africa from 2000 to 2018: a modelling study. The Lancet Planetary health. 2022;6(8):e670-e81.
- Reiner RC, Jr., Smith DL, Gething PW. Climate change, urbanization and disease: summer in the city.... Transactions of the Royal Society of Tropical Medicine and Hygiene. 2015;109(3):171-2.
- Hathi P, Haque S, Pant L, Coffey D, Spears D. Place and Child Health: The Interaction of Population Density and Sanitation in Developing Countries. Demography. 2017;54(1):337-60.
- Kabaria CW, Gilbert M, Noor AM, Snow RW, Linard C. The impact of urbanization and population density on childhood Plasmodium falciparum parasite prevalence rates in Africa. Malaria journal. 2017;16(1):1-10.
- Gustafson P, Gomes VF, Vieira CS, Rabna P, Seng R, Johansson P, et al. Tuberculosis in Bissau: incidence and risk factors in an urban community in sub-Saharan Africa. International journal of epidemiology. 2004;33(1):163-72.
- Kraemer R. Whole-body plethysmography in the clinical assessment of infants with bronchopulmonary diseases. Respiration. 1993;60(1):1-8.
- Levy B. Exploratory investigation of region level risk factors of Ebola Virus Disease in West Africa. PeerJ. 2018;6:e5888.
- Buvé A, Bishikwabo-Nsarhaza K, Mutangadura G. The spread and effect of HIV-1 infection in sub-Saharan Africa. The Lancet. 2002;359(9322):2011-7.
- Asadgol Z, Badirzadeh A, Niazi S, Mokhayeri Y, Kermani M, Mohammadi H, et al. How climate change can affect cholera incidence and prevalence? A systematic review. Environ Sci Pollut Res Int. 2020;27(28):34906-26.
- Connolly C, Ali SH, Keil R. On the relationships between COVID-19 and extended urbanization. Dialogues in Human Geography. 2020;10(2):213-6.
- Ye T, Guo Y, Abramson MJ, Li T, Li S. Greenspace and children's lung function in China: A cross-sectional study between 2013 and 2015. The Science of the total environment. 2023;858(Pt 2):159952.
- McCormick R. Does Access to Green Space Impact the Mental Well-being of Children: A Systematic Review. J Pediatr Nurs. 2017;37:3-7.
- Speldewinde PC, Cook A, Davies P, Weinstein P. A relationship between environmental degradation and mental health in rural Western Australia. Health & place. 2009;15(3):865-72.
- Kloog I. Air pollution, ambient temperature, green space and preterm birth. Curr Opin Pediatr. 2019;31(2):237-43.
- Mueller W, Milner J, Loh M, Vardoulakis S, Wilkinson P. Exposure to urban greenspace and pathways to respiratory health: An exploratory systematic review. The Science of the total environment. 2022;829:154447.

- Bradshaw CJ, Brook BW. Implications of Australia's population policy for future greenhouse gas emissions targets. Asia and Pacific Policy Studies. 2016;3(2):249-65.
- ABS. Australian Bureau of Statistics. National, state and territory population. Available from: . In: Statistics ABo, editor. Canberra 2023.
- Borg R. Experts weigh in as Australia prepares to welcome 900k people to the country. newscomau. 2023.
- 88. AIHW. Australia's food and nutrition 2012: in brief. Australian Institute of Health and Welfare; 2012.
- Orians GH, Milewski AV. Ecology of Australia: the effects of nutrient-poor soils and intense fires. Biol Rev Camb Philos Soc. 2007;82(3):393-423.
- Eldridge DJ, Maestre FT, Koen TB, Delgado-Baquerizo M. Australian dryland soils are acidic and nutrientdepleted, and have unique microbial communities compared with other drylands. J Biogeogr. 2018;45(12):2803-14.
- ASLCG. Food Fight: Climate change, food crises & regional insecurity. In: Group ASLC, editor. Manuka, Australian Capital Territory: ASLCG; 2022.
- Linehan V, Thorpe S, Andrews N, Kim Y, Beaini F. Food demand to 2050, Opportunities for Australian agriculture. 42nd ABARES Outlook conference 6–7 March 2012; Canberra, ACT: Australian Bureau of Agricultural and Resource Economics and Sciences; 2012.
- IPCC. Food Security. In: Climate Change and Land: an IPCC special report on climate change, desertification, land degradation, sustainable land management, food security, and greenhouse gas fluxes in terrestrial ecosystems. 2019.
- Boone RB, Conant RT, Sircely J, Thornton PK, Herrero M. Climate change impacts on selected global rangeland ecosystem services. Glob Chang Biol. 2018;24(3):1382-93.
- 95. ABARES. Snapshot of Australian Agriculture 2023. In: Sciences ABoAaREa, editor. Canberra2023.
- Alexandratos N, Bruinsma J. World agriculture towards 2030/2050: the 2012 revision. Food and Agriculture Organization of the United Nations; 2012. Report No.: 2521-1838.
- van Dijk M, Morley T, Rau M, Saghai Y. A metaanalysis of projected global food demand and population at risk of hunger for the period 2010– 2050 Nature Food. 2021.
- Myers SS, Smith MR, Guth S, Golden CD, Vaitla B, Mueller ND, et al. Climate Change and Global Food Systems: Potential Impacts on Food Security and Undernutrition. Annual review of public health. 2017;38:259-77.
- 99. UNICEF\_WHO\_World\_Bank. Levels and trends in child malnutrition: Key Findings of the 2020 Edition of the Joint Child Malnutrition Estimates. In: United Nations Children's Fund (UNICEF) WHO, International Bank for Reconstruction and Development/ The World Bank., editor. Geneva: World Health Organization; 2020.
- 100. IPCC. Climate Change and Land An IPCC Special Report on climate change, desertification, land degradation, sustainable land management, food security, and greenhouse gas fluxes in terrestrial ecosystems. IPCC, 2019: Summary for Policymakers In:: IPCC; 2019.
- 101. UN. Climate change and food security: risks and responses. Food and Agriculture Organization of the United Nations; 2016.
- 102. Owolade AJ-J, Abdullateef RO, Adesola RO, Olaloye ED. Malnutrition: An underlying health condition faced in sub Saharan Africa: Challenges and recommendations. Annals of Medicine and Surgery. 2022:104769.
- 103. Borlaug N. Feeding a hungry world. Science. 2007;318(5849):359.

- 104. FAO I, UNICEF, WFP and WHO. 2022. The State of Food Security and Nutrition in the World 2022. Repurposing food and agricultural policies to make healthy diets more affordable. https://doi. org/10.4060/cc0639en. Rome: Food and Agriculture Organization of the United Nations.
- 105. Whitton C, Bogueva D, Marinova D, Phillips CJC. Are We Approaching Peak Meat Consumption? Analysis of Meat Consumption from 2000 to 2019 in 35 Countries and Its Relationship to Gross Domestic Product. Animals. 2021;11(12):3466.
- 106. Rice AL, Sacco L, Hyder A, Black RE. Malnutrition as an underlying cause of childhood deaths associated with infectious diseases in developing countries. Bull World Health Organ. 2000;78(10):1207-21.
- 107. Bassat Q, Blau DM, Ogbuanu IU, Samura S, Kaluma E, Bassey IA, et al. Causes of Death Among Infants and Children in the Child Health and Mortality Prevention Surveillance (CHAMPS) Network. JAMA Netw Open. 2023;6(7):e2322494.
- 108. Amir-Ud-Din R, Naz L, Rubi A, Usman M, Ghimire U. Impact of high-risk fertility behaviours on underfive mortality in Asia and Africa: evidence from Demographic and Health Surveys. BMC Pregnancy Childbirth. 2021;21(1):344.
- 109. Bjornlund V, Bjornlund H, Van Rooyen A. Why agricultural production in sub-Saharan Africa remains low compared to the rest of the world – a historical perspective. International Journal of Water Resources Development. 2020;36:S20-S53.
- 110. Bradshaw CJA, Di Minin E. Socio-economic predictors of environmental performance among African nations. Scientific reports. 2019;9(1):9306.
- 111. UNICEF, WHO, World Bank Group Joint Malnutrition Estimates, May 2023 Edition. Global prevalence and numbers affected 2000-2022. [Internet]. 2023. Available from: https://data.unicef. org/resources/dataset/malnutrition-data/.
- 112. WHO. WHO Fact sheets maluntrition. 2023 20 December 2023.
- Black RE, Victora CG, Walker SP, Bhutta ZA, Christian P, de Onis M, et al. Maternal and child undernutrition and overweight in low-income and middle-income countries. Lancet. 2013;382(9890):427-51.
- 114. O'Lenick CR, Winquist A, Chang HH, Kramer MR, Mulholland JA, Grundstein A, et al. Evaluation of individual and area-level factors as modifiers of the association between warm-season temperature and pediatric asthma morbidity in Atlanta, GA. Environmental research. 2017;156:132-44.
- 115. Soneja S, Jiang C, Fisher J, Upperman CR, Mitchell C, Sapkota A. Exposure to extreme heat and precipitation events associated with increased risk of hospitalization for asthma in Maryland, U.S.A. Environmental health : a global access science source. 2016;15:57.
- 116. Thompson AA, Matamale L, Kharidza SD. Impact of climate change on children's health in Limpopo Province, South Africa. International journal of environmental research and public health. 2012;9(3):831-54.
- 117. Masson-Delmotte V, Zhai P, Pirani A, Connors S, Péan C, Berger S, et al. IPCC, 2021: Climate Change 2021: The Physical Science Basis. Contribution of Working Group I to the Sixth Assessment Report of the Intergovernmental Panel on Climate Change. 2021.
- 118. Search: "climate change child health" [Internet]. 2022. Available from: https://pubmed.ncbi.nlm. nih.gov/?term=climate%20change%20child%20 health&sort=pubdate&timeline=expanded.
- 119. Uibel D, Sharma R, Piontkowski D, Sheffield PE, Clougherty JE. Association of ambient extreme heat with pediatric morbidity: a scoping review. Int J Biometeorol. 2022;66(8):1683-98.
- 120. Chersich MF, Pham MD, Areal A, Haghighi MM, Manyuchi A, Swift CP, et al. Associations between high temperatures in pregnancy and risk of preterm birth, low birth weight, and stillbirths: systematic review and meta-analysis. Bmj. 2020;371:m3811.

- 121. Gat R, Kachko E, Kloog I, Erez O, Yitshak-Sade M, Novack V, et al. Differences in environmental factors contributing to preterm labor and PPROM – Population based study. Environmental research. 2021;196:110894.
- 122. Huang M, Strickland MJ, Richards M, Holmes HA, Newman AJ, Garn JV, et al. Acute associations between heatwaves and preterm and early-term birth in 50 US metropolitan areas: a matched casecontrol study. Environmental health : a global access science source. 2021;20(1):47.
- 123. Xu Z, Etzel RA, Su H, Huang C, Guo Y, Tong S. Impact of ambient temperature on children's health: a systematic review. Environmental research. 2012;117:120-31.
- 124. Álvaro-Meca A, Goez MDC, Resino R, Matías V, Sepúlveda-Crespo D, Martínez I, et al. Environmental factors linked to hospital admissions in young children due to acute viral lower respiratory infections: A bidirectional case-crossover study. Environmental research. 2022;212(Pt B):113319.
- 125. Figgs LW. Emergency department asthma diagnosis risk associated with the 2012 heat wave and drought in Douglas County NE, USA. Heart Lung. 2019;48(3):250-7.
- 126. Winquist A, Grundstein A, Chang HH, Hess J, Sarnat SE. Warm season temperatures and emergency department visits in Atlanta, Georgia. Environmental research. 2016;147:314-23.
- 127. Xu Z, Hu X, Tong S, Cheng J. Heat and risk of acute kidney injury: An hourly-level case-crossover study in queensland, Australia. Environmental research. 2020;182:109058.
- 128. Johnson RJ, Sánchez-Lozada LG, Newman LS, Lanaspa MA, Diaz HF, Lemery J, et al. Climate Change and the Kidney. Annals of nutrition & metabolism. 2019;74 Suppl 3:38-44.
- 129. Al-Shihabi F, Moore A, Chowdhury TA. Diabetes and climate change. Diabet Med. 2022:e14971.
- 130. Bogar K, Brensinger CM, Hennessy S, Flory JH, Bell ML, Shi C, et al. Climate Change and Ambient Temperature Extremes: Association With Serious Hypoglycemia, Diabetic Ketoacidosis, and Sudden Cardiac Arrest/Ventricular Arrhythmia in People With Type 2 Diabetes. Diabetes Care. 2022.
- 131. Zilbermint M. Diabetes and climate change. J Community Hosp Intern Med Perspect. 2020;10(5):409-12.
- 132. Cuschieri S, Calleja Agius J. The interaction between diabetes and climate change - A review on the dual global phenomena. Early Hum Dev. 2021;155:105220.
- 133. Emont JP, Ko AI, Homasi-Paelate A, Ituaso-Conway N, Nilles EJ. Epidemiological Investigation of a Diarrhea Outbreak in the South Pacific Island Nation of Tuvalu During a Severe La Niña-Associated Drought Emergency in 2011. The American journal of tropical medicine and hygiene. 2017;96(3):576-82.
- 134. Milani GP, Lo Leggio A, Castellazzi ML, Agostoni C, Bianchetti MG, Carugno M. Outdoor temperature and circulating sodium in children with acute gastroenteritis. Pediatr Res. 2022;92(5):1270-3.
- 135. Shah MM, Krystosik AR, Ndenga BA, Mutuku FM, Caldwell JM, Otuka V, et al. Malaria smear positivity among Kenyan children peaks at intermediate temperatures as predicted by ecological models. Parasit Vectors. 2019;12(1):288.
- 136. Wilk P, Gunz A, Maltby A, Ravichakaravarthy T, Clemens KK, Lavigne É, et al. Extreme heat and paediatric emergency department visits in Southwestern Ontario. Paediatr Child Health. 2021;26(5):305-9.
- 137. Xu Z, FitzGerald G, Guo Y, Jalaludin B, Tong S. Assessing heatwave impacts on cause-specific emergency department visits in urban and rural communities of Queensland, Australia. Environmental research. 2019;168:414-9.

- 138. Patel D, Jian L, Xiao J, Jansz J, Yun G, Robertson A. Joint effect of heatwaves and air quality on emergency department attendances for vulnerable population in Perth, Western Australia, 2006 to 2015. Environmental research. 2019;174:80-7.
- 139. Nitschke M, Tucker GR, Hansen AL, Williams S, Zhang Y, Bi P. Impact of two recent extreme heat episodes on morbidity and mortality in Adelaide, South Australia: a case-series analysis. Environmental health : a global access science source. 2011;10:42.
- 140. Fisher JD, Shah AP, Norozian F. Clinical Spectrum of Pediatric Heat Illness and Heatstroke in a North American Desert Climate. Pediatr Emerg Care. 2022;38(2):e891-e3.
- 141. Ma T, Moore J, Cleary A. Climate change impacts on the mental health and wellbeing of young people: A scoping review of risk and protective factors. Soc Sci Med. 2022;301:114888.
- 142. Wyrwoll CS, Papini MG, Chivers EK, Yuan J, Pavlos NJ, Lucas RM, et al. Long-term exposure of mice to 890 ppm atmospheric CO(2) alters growth trajectories and elicits hyperactive behaviours in young adulthood. J Physiol. 2022;600(6):1439-53.
- 143. Larcombe AN, Papini MG, Chivers EK, Berry LJ, Lucas RM, Wyrwoll CS. Mouse Lung Structure and Function after Long-Term Exposure to an Atmospheric Carbon Dioxide Level Predicted by Climate Change Modeling. Environ Health Perspect. 2021;129(1):17001.
- 144. McElroy S, Ilango S, Dimitrova A, Gershunov A, Benmarhnia T. Extreme heat, preterm birth, and stillbirth: A global analysis across 14 lower-middle income countries. Environment international. 2022;158:106902.
- 145. Jegasothy E, Randall DA, Ford JB, Nippita TA, Morgan GG. Maternal factors and risk of spontaneous preterm birth due to high ambient temperatures in New South Wales, Australia. Paediatric and Perinatal Epidemiology. 2022;36(1):4-12.
- 146. Undela K, Mohammed BTS, Gurumurthy P, Doreswamy SM. Impact of preterm birth and low birth weight on medical conditions, medication use and mortality among neonates: a prospective observational cohort study. . World Journal of Pediatrics 2019;15(3):281–8.
- 147. Samuels L, Nakstad B, Roos N, Bonell A, Chersich M, Havenith G, et al. Physiological mechanisms of the impact of heat during pregnancy and the clinical implications: review of the evidence from an expert group meeting. Int J Biometeorol. 2022.
- 148. Samuels L, Nakstad B, Roos N, Bonell A, Chersich M, Havenith G, et al. Physiological mechanisms of the impact of heat during pregnancy and the clinical implications: review of the evidence from an expert group meeting. International Journal of Biometeorology. 2022:1-9.
- 149. Gao J, Sun Y, Lu Y, Li L. Impact of ambient humidity on child health: a systematic review. PLoS One. 2014;9(12):e112508.
- 150. Chatkin J, Correa L, Santos U. External Environmental Pollution as a Risk Factor for Asthma. Clin Rev Allergy Immunol. 2021;12:1-18.
- 151. To T, Zhu J, Stieb D, Gray N, Fong I, Pinault L, et al. Early life exposure to air pollution and incidence of childhood asthma, allergic rhinitis and eczema. European Respiratory Journal. 2020;55(2).
- 152. Xu Z, Huang C, Hu W, Turner LR, Su H, Tong S. Extreme temperatures and emergency department admissions for childhood asthma in Brisbane, Australia. Occupational and environmental medicine. 2013;70(10):730-5.
- 153. O'Lenick CR, Winquist A, Chang HH, Kramer MR, Mulholland JA, Grundstein A, et al. Evaluation of individual and area-level factors as modifiers of the association between warm-season temperature and pediatric asthma morbidity in Atlanta, GA. Environmental research. 2017;156:132-44.

- 154. Xu R, Zhao Q, Coelho M, Saldiva PHN, Abramson MJ, Li S, et al. Socioeconomic level and associations between heat exposure and all-cause and causespecific hospitalization in 1,814 Brazilian cities: A nationwide case-crossover study. PLoS Med. 2020;17(10):e1003369.
- 155. Zhao Q, Li S, Coelho M, Saldiva PHN, Hu K, Arblaster JM, et al. Geographic, Demographic, and Temporal Variations in the Association between Heat Exposure and Hospitalization in Brazil: A Nationwide Study between 2000 and 2015. Environ Health Perspect. 2019;127(1):17001.
- 156. UNICEF. Uprooted; The Growing Crisis for Refugee and Migrant Children. New York: United Nations Children's Fund; 2016.
- 157. Williams PC, Marais B, Isaacs D, Preisz A. Ethical considerations regarding the effects of climate change and planetary health on children. Journal of Paediatrics and Child Health. 2021;57(11):1775-80.
- 158. Zhao C, Liu B, Piao S, Wang X, Lobell DB, Huang Y, et al. Temperature increase reduces global yields of major crops in four independent estimates. Proceedings of the National Academy of Sciences. 2017;114(35):9326-31.
- 159. Randell H, Gray C, Grace K. Stunted from the start: Early life weather conditions and child undernutrition in Ethiopia. Social Science & Medicine. 2020;261:113234.
- 160. UNICEF. The Climate Crisis is a Child Rights Crisis -Introducing the Children's Climate Risk Index. 2021 August 2021.
- Edmonds HK, Lovell JE, Lovell CAK. A new composite climate change vulnerability index. Ecological Indicators. 2020;117:106529.
- 162. Bank W. The world by income and region. In: Bank TW, editor. on-line2022.
- 163. The State of the World's Children 2023: Statistical tables [Internet]. 2023 [cited 4 January 2024]. Available from: https://data.unicef.org/resources/ dataset/the-state-of-the-worlds-children-2023statistical-tables/.
- 164. United Nations Population Division. World Population Prospects: 2022 Revision. Population ages 0-14, total [Internet]. World Bank. 2023 [cited 4 January 2024]. Available from: https://data.worldbank.org/ indicator/SP.POP.0014.TO.
- 165. Hamadeh N, Van Rompaey C, Metreau E. World Bank Group country classifications by income level for FY24. World Bank; 2023.
- 166. Jahan S. Poverty and infant mortality in the Eastern Mediterranean region: a meta-analysis. J Epidemiol Community Health. 2008;62(8):745-51.
- 167. Taylor-Robinson D, Lai ETC, Wickham S, Rose T, Norman P, Bambra C, et al. Assessing the impact of rising child poverty on the unprecedented rise in infant mortality in England, 2000-2017: time trend analysis. BMJ Open. 2019;9(10):e029424.
- 168. Mohamoud YA, Kirby RS, Ehrenthal DB. County Poverty, Urban-Rural Classification, and the Causes of Term Infant Death : United States, 2012-2015. Public Health Rep. 2021;136(5):584-94.
- Sims M, Sims TL, Bruce MA. Urban poverty and infant mortality rate disparities. J Natl Med Assoc. 2007;99(4):349-56.
- 170. UN-DESA. World Population Prospects 2022: Summary of Results.: United Nations Department of Economic and Social Affairs, Population Division; 2022. Contract No.: UN DESA/POP/2022/TR/NO. 3.
- 171. Ely DM, Driscoll AK. Infant mortality in the United States: Provisional data from the 2022 period linked birth/infant death file. Hyattsville, MD: National Center for Health Statistics; 2023.
- 172. Trinh NTH, de Visme S, Cohen JF, Bruckner T, Lelong N, Adnot P, et al. Recent historic increase of infant mortality in France: A time-series analysis, 2001 to 2019. Lancet Reg Health Eur. 2022;16:100339.

- 173. Wagner Z, Heft-Neal S, Wang Z, Jing R, Bendavid E. Infant and Neonatal Mortality During the Covid-19 Pandemic: An Interrupted Time Series Analysis From Five Low- and Middle-Income Countries. medRxiv. 2023.
- 174. Nations U. The Sustainable Development Goals Report 2020. New York: United Nations Publications; 2020.
- 175. WHO. Ensuring human rights in the provision of contraceptive information and services: guidance and recommendations.: World Health Organization; 2014.
- 176. Black RE, Levin C, Walker N, Chou D, Liu L, Temmerman M. Reproductive, maternal, newborn, and child health: key messages from Disease Control Priorities 3rd Edition. Lancet. 2016;388(10061):2811-24.
- 177. Wulifan JK, Brenner S, Jahn A, De Allegri M. A scoping review on determinants of unmet need for family planning among women of reproductive age in low and middle income countries. BMC Womens Health. 2016;16:2.
- 178. Bongaarts J. Global fertility and population trends. Semin Reprod Med. 2015;33(1):5-10.
- 179. Bongaarts J, Hardee K. Trends in Contraceptive Prevalence in Sub-Saharan Africa: The Roles of Family Planning Programs and Education. Afr J Reprod Health. 2019;23(3):96-105.
- 180. Bradshaw CJA, Perry C, Judge MA, Saraswati CM, Heyworth J, Le Souëf PN. Lower infant mortality, higher household size, and more access to contraception reduce fertility in low- and middleincome nations. PLoS One. 2023;18(2):e0280260.
- 181. Azmat SK, Ali M, Ishaque M, Mustafa G, Hameed W, Khan OF, et al. Assessing predictors of contraceptive use and demand for family planning services in underserved areas of Punjab province in Pakistan: results of a cross-sectional baseline survey. Reprod Health. 2015;12:25.
- 182. Turner N, Gotmark F. Human fertility and religions in sub-Saharan Africa: A comprehensive review of publications and data, 2010-2020. African Journal of Reproductive Health. 2023;27.
- 183. Götmark F, Andersson M. Human fertility in relation to education, economy, religion, contraception, and family planning programs. BMC public health. 2020;20(1):265.
- 184. Talwalkar MA. Association of infant mortality and high fertility: an empirical investigation. IIPS Newsl. 1981;22(1):2-11.
- 185. Zahra F, Haberland N, Psaki S. PROTOCOL: Causal mechanisms linking education with fertility, HIV, and child mortality: A systematic review. Campbell Syst Rev. 2022;18(2):e1250.
- 186. van Soest A, Saha UR. Relationships between infant mortality, birth spacing and fertility in Matlab, Bangladesh. PLoS One. 2018;13(4):e0195940.
- 187. Saha UR, van Soest A. Contraceptive use, birth spacing, and child survival in Matlab, Bangladesh. Studies in family planning. 2013;44(1):45-66.
- 188. Koenig MA, Hossain MB, Whittaker M. The influence of quality of care upon contraceptive use in rural Bangladesh. Studies in family planning. 1997;28(4):278-89.
- 189. Joshi S, Schultz TP. Family planning and women's and children's health: long-term consequences of an outreach program in Matlab, Bangladesh. Demography. 2013;50(1):149-80.
- 190. Agha S, Do M. Sohail Agha and Mai Do. The quality of family planning services and client satisfaction in the public and private sectors in Kenya. International Journal for Quality in Health Care, 2009; 21(2): 87–96. Journal of Health Management. 2010;12(4):579-.
- 191. Aghajanian A. A new direction in population policy and family planning in the Islamic Republic of Iran. Asia Pac Popul J. 1995;10(1):3-20.
- 192. Hoodfar H, Assadpour S. The politics of population policy in the Islamic Republic of Iran. Studies in family planning. 2000;31(1):19-34.

## **ABOUT POPULATION MATTERS**

Population Matters is a UK-based charity which campaigns to achieve a sustainable human population, to protect the natural world and improve people's lives. We promote positive, practical, ethical solutions – encouraging smaller families, inspiring people to consume sustainably, and helping us all to live within our planet's natural limits. We believe everyone should have the freedom and ability to choose a smaller family. We support human rights, women's empowerment and global justice.



### populationmatters.org



@PopnMatters

PopulationMatters

O @popnmatters

Population Matters The Chandlery, 50 Westminster Bridge Road London SE1 7QY 020 8123 9116 Charity 1114109, Company 3019081



**Every choice counts**